Article ID: PROD-2113

How to file a claim in your online account

This article outlines how to file a claim in your online account to reimburse yourself.

<u>Note</u>: Do not file claims for expenses paid with your WEX benefits card, as this could result in duplicate claim payments.

Additional resources

- To watch a video tutorial, click here.
- To pay a provider instead, see How to send a reimbursement check directly to a provider in your online account.
- You can also use the WEX benefits mobile app to file a claim and upload documentation. See How to file a claim in the WEX benefits mobile app for instructions.

To file a claim in your online account, complete the following steps:

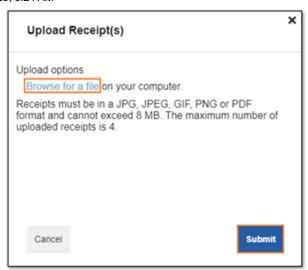
- 1. Log in to your online account.
- 2. Navigate to the Home tab and click the applicable option in the I Want To section.

Scenario	Action
You want to reimburse yourself for out-of-	Click "Reimburse Myself."
pocket expenses.	
You want to pay a service provider directly.	Click "Send Payment."

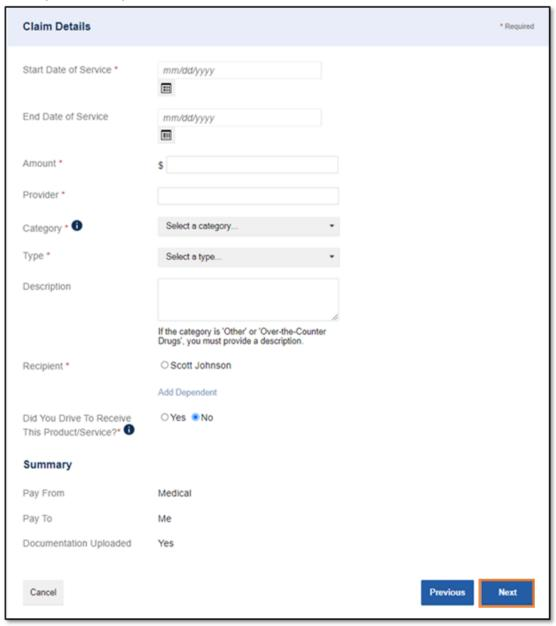
3. Click "Upload Valid Documentation."



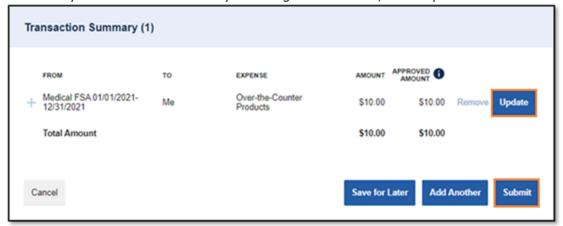
4. Click "Browse for a file," select the file containing your receipt, and click "Open" and then "Submit." Note: Receipts must be in a JPG, JPEG, GIF, PNG, or PDF format and cannot exceed 8 MB.



- 5. Click "Next."
- 6. Complete the required fields and then click "Next."

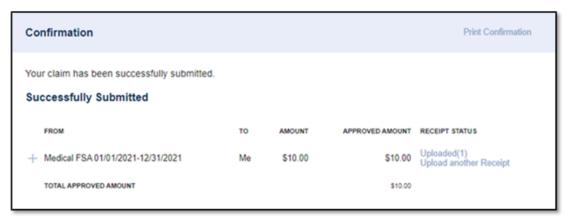


7. Review your transaction summary. If changes are needed, click "Update." Then click "Submit."



Notes

• You will receive a confirmation message that verifies the claim was successfully submitted.



• Your documentation will be processed within two business days.

Scenario	Resolution
The claim is	A reimbursement will be issued via direct deposit on the
approved.	third business day.
You do not	A check will be mailed on the third business day if the
have direct	reimbursement amount is \$25 or more.
deposit set	
up.	If the reimbursement amount is \$24.99 or less, your reimbursement will be issued after you submit additional claims to bring your total to at least \$25 or at the end of the month. See How to set up direct deposit in your online account for more information.
	This claim will not be paid until the sum of your claims pending reimbursement reaches a minimum of \$25.00. If the minimum amount has not been reached by 12/30/2022, the claim will be reimbursed at that time.

- You will be notified if further documentation is needed. If you have an email address on file, you will be notified via email. Otherwise, you will be notified by mail.
- Once a claim has been filed, it cannot be canceled.

You can view this article at:

https://wexbenefitskb.egain.cloud/system/templates/selfservice/dbika/help/agent/locale/en-US/portal/30890000001002/content-version/PROD-2113/PROD-82217/How-to-file-a-claim-in-your-online-account? query=how%20to%20file%20a%20claim%20in%20your%20online%20account